KOMATSU®

HD465-7
With Tier 3 Engine

GROSS HORSEPOWER

551 kW **739 HP**

NET HORSEPOWER

533 kW **715 HP**

MAXIMUM GVW 99680 kg **219,760 lb**

HD 465

Off-Highway Truck



WALK-AROUND

Productivity Features

- High performance Komatsu SAA6D170E-5 engine Net horsepower 533 kW 715 HP
- Mode selection system (Variable horsepower at Economy mode)
- Automatic Idling Setting System (AISS)
- Automatic Retard Speed Control (ARSC)
- Fully hydraulic controlled wet multiple-disc brakes and retarder; Retarder absorbing capacity (Continuous descent) 785 kW 1,052 HP
- Long wheelbase and wide tread
- Large high strength body Heaped capacity 34.2 m³ 44.7 vd³
- Small turning radius 8.5 m 27'11"
- Payload Meter II (PLM II) (Option)

Environment Friendly

- Komatsu SAA6D170E-5 engine is North American EPA Tier 3 and EU Stage 3A emission certified
- Low operation noise
- Lead-free radiator
- Brake cooling oil recovery tank

Reliability Features

- Komatsu components
- Highly rigid frames
- Rigorous dump body design
- Reliable hydraulic system
- Flat face-to-face O-ring seals
- Sealed DT Connectors
- Antilock Brake System (ABS) (Option)
- Automatic Spin Regulator (ASR) (Option)
- Pedal-operated secondary brake



GROSS HORSEPOWER

NET HORSEPOWER 533 kW **715 HP** @ 2000 rpm

> **MAXIMUM GVW** 99680 kg 219,760 lb

551 kW **739 HP** @ 2000 rpm

Operator Environment

- Wide, spacious cab with excellent visibility
- Ergonomically designed cab
- Easy-to-see instrument panel
- Ideal driving position settings
- K-ATOMiCS with "Skip-Shift" function
- Hydropneumatic suspension
- Built-in ROPS/FOPS Level 2
- Viscous cab mounts
- Electric body dump control lever
- Supplementary steering and secondary brakes
- Three-mode hydropneumatic suspension (Automatic suspension) (Option)





Photo may include optional equipment.

PRODUCTIVITY FEATURES

Komatsu Technology

ecology & economy - technology 3

Komatsu's new "ecot3" engines are designed to deliver optimum performance under the toughest of conditions while meeting the latest environmental regulations. This engine is Tier 3 EPA, EU Stage 3A and Japan emissions certified. "ecot3" — ecology and economy combined with Komatsu technology to create a high performance engine without sacrificing power or productivity.

High performance Komatsu SAA6D170E-5 engine

This engine delivers faster acceleration and higher travel speeds with high horsepower per ton. Advanced technology, such as Common Rail Injection system (CRI), air-to-air aftercooler, efficient turbo-charger, and heavyduty cooled EGR enables the engine to be North American EPA Tier 3 and EU stage 3A emission certified. High torque at low speed, impressive acceleration, and low fuel consumption ensure maximum productivity.

Mode selection system

The system allows selection of the appropriate mode between <Power mode > or <Economy mode> according to each working condition. The mode is easily selected with a switch in the operator's cab.

Power mode

Great productivity can be attained by taking full advantage of high output power. It is appropriate for job sites where larger production uphill-hauling is required.

Economy mode (variable horsepower)

The engine power automatically changes depending on loaded or unloaded conditions and always uses an optimum gear speed. It is appropriate for light work on flat ground.

Automatic Idling Setting System (AISS)

This system facilitates quick engine warm-up and cab cooling/warming. When setting the system ON, engine idle speed is kept at 945 rpm when coolant temperature is 50°C 122°F or lower. Speed automatically returns to 725 rpm when coolant temperature reaches 50°C 122°F.

7-speed, fully automatic K-ATOMiCS transmission

The K-ATOMiCS (Komatsu Advanced Transmission with

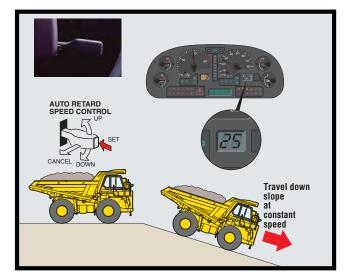
Optimum Modulation Control System) automatically selects the optimum gear according to vehicle speed, engine speed and the shift position you've chosen. This results in the best gear for any driving situation.



K-ATOMiCS (Komatsu Advanced Transmission with Optimum Modulation Control System)

Automatic Retard Speed Control (ARSC)(Option)

ARSC allows the operator to simply set the downhill travel speed and go down slopes at a constant speed. As a result, the operator can concentrate on steering. The speed can be set at increments of 1 km/h **0.6 MPH** per click (±5 km/h **3.1 MPH** of maximum speed adjustment) to match the optimum speed for the slope. Also, since the retarder cooling oil temperature is always monitored, the speed is automatically lowered.




Fully hydraulic controlled wet multiple-disc brakes and retarder

Wet multiple-disc brakes ensure highly reliable and stable brake performance. The large-capacity, continuously cooled, wet-multiple disc brakes also function as a highly responsive retarder which gives the operator greater

confidence at higher speeds when travelling downhill.

- Retarder Absorbing Capacity (continuous descent): 785 kW
 1,052 HP
- Brake Surface Area (rear): 64230 cm²
 9,956 in²



Long wheelbase and wide tread

With an extra-long wheelbase, a wide tread and an exceptionally low center of gravity, the HD465-7 hauls the load at higher speed for more production, and delivers superior driving comfort over rough terrain.

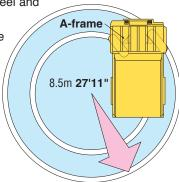
Large high strength body

A wide target area makes for easy loading with minimal soil spillage and more efficient hauling. The body is built of 130 kg/mm² **184,900 PSI** wear-resistant high-tensile steel with a Brinell hardness of 400. The V-shape design also increases structural strength and provides excellent load stability.

Small turning radius

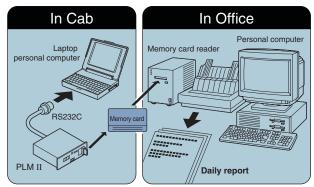
The MacPherson strut type front suspension has a special

A-frame between each wheel and the main frame. The wider space created between the front wheels and the main frame increases the turning angle of the wheels. The larger this turning angle, the smaller the turning radius of the truck.



Payload Meter II (PLM II)(Option)

PLM II allows the production volume and the working conditions on the dump truck to be analyzed and controlled directly via a personal computer. The system can store up to 2,900 working cycles.



Note: The memory card, card reader and software for data processing are available as options.



OPERATOR ENVIRONMENT

Wide, spacious cab with excellent visibility

Wide windows in the front, side and back, plus plenty of space in the richly upholstered interior, provide quiet, comfortable environment from which to see and control every aspect of operation. Front and side under view mirrors have also been added.

Ergonomically designed cab

The ergonomically designed operator's compartment makes it very easy and comfortable for the operator to use all the controls. The result is more confident operation and greater productivity.

Easy-to-see instrument panel

The instrument panel makes it easy to monitor critical machine functions. In addition, a caution light warns the operator of any problems that may occur. Problems are recorded in the monitor and indicated as service codes. This makes the machine user friendly and easy to service.

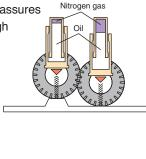
Ideal driving position settings

The 5-way adjustable operator seat and the tilt-telescopic steering column create an optimum driving posture for increased driving comfort and more control over the machine's operations. The suspension seat dampens vibrations transmitted from the machine, which reduces operator fatigue and holds the operator securely to assure confident operation. 78 mm 3" width seat belt is provided as standard equipment.



Hydropneumatic suspension for all terrains

The hydropneumatic suspension assures a comfortable ride even over rough terrain and ensures maximum productivity and operator confidence.





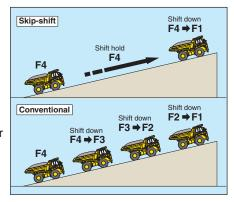
K-ATOMiCS with "Skip-shift" function

An electronically controlled valve is provided for each clutch pack in the transmission for independent clutch engagement/ disengagement. It enables an ideal change in clutch modulation pressure and torque cut-off timing in response to travel conditions. This system and newly added "skip-shift" function ensure smooth shifting and responsive acceleration.

"Skip-shift" function

Optimum travel speed

automatically selected in response to angle of ascent. This reduces the downshift frequency and provides smoother operation.



Built-in ROPS/FOPS Level 2

These structures conform to ISO3471 and SAE J1040 ROPS standards and ISO 3449 and SAE J231 FOPS Level 2 standards.



Viscous cab mounts

Viscous mounts reduce the noise transmitted to the cab and achieve a quiet 77 dB(A) noise level.



Electric body dump control lever

The low effort lever makes dumping easy. A positioning sensor is installed for dump body control which significantly reduces the shock made by the lowering of the dump body.



Supplementary steering and secondary brakes

Supplementary steering and secondary brakes are standard features.

Steering: ISO 5010, SAE J1511, SAE J53

Brakes: ISO 3450, SAE J1473



RELIABILITY FEATURES

Komatsu components

Komatsu manufactures the engine, torque converter, transmission, hydraulic units, and electrical parts on this dump truck. Komatsu dump trucks are manufactured with an integrated production system under a strict quality control system.

High-rigidity frame

Cast-steel components are used in the main frame for high-stress areas where loads and shocks are most concentrated.

Rigorous dump body design

The standard dump body is made of 130 kg/mm² **184,900 PSI** high-tensile-strength steel for excellent

rigidity and reduced maintenance cost.
The V-shape design also increases structural strength. The side and bottom plates of the dump section are reinforced with ribs for added strength.

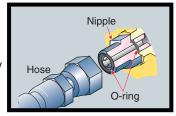


Reliable hydraulic system

The oil cooler is installed in the radiator lower tank, improving the reliability of the hydraulic system during sudden temperature rises. In addition to the main filter, a 25-micron line filter is installed at the entrance to the transmission control valve. This system helps to prevent secondary faults.

Flat face-to-face O-ring seals

Flat face-to-face O-ring seals are used to securely seal all hydraulic hose connections and to prevent oil leakage.



Sealed DT connectors

Main harnesses and controller connectors are equipped with sealed DT connectors providing high reliability, water resistance, and dust resistance.



Antilock braking system (ABS) (Option)

Using its outstanding electronics technology, Komatsu is the first in the industry to introduce ABS on construction machinery. This system prevents the tires from locking, thus minimizes skidding under slippery conditions while applying the service brake.

Automatic spin regulator (ASR) (Option)

ASR automatically prevents the rear tires, on either side, from slipping on soft ground for optimal traction.

Pedal-operated secondary brake

If there should be a failure in the foot brake, the parking

brake and front disc brakes are activated as pedal operated secondary brake. In addition, when hydraulic pressure drops below the rated level, the parking brake is automatically actuated.



Lead-free radiator

In addition to compliance with emission regulations, a leadfree aluminum core is utilized for the radiator to comply with global environmental requirements.

Brake cooling oil recovery tank

To protect the environment, a tank is installed to recover brake cooling oil in the event of brake floating seal leakage.

Protection functions supported by electronic control

Item	Function
Downshift inhibitor	Even if the driver downshifts accidentally, a speed appropriate to the current gear is automatically set, preventing over-runs.
Over-run inhibitor	When descending grades, if vehicle's speed surpasses maximum for current gear, rear brakes automatically operate, preventing over-runs.
Reverse inhibitor	The vehicle is prevented from moving backward when operating the body.
Forward/Reverse shift inhibitor	This device makes it impossible to shift from forward to reverse when the vehicle's speed surpasses 4 km/hr 2.5 mph.
Anti-hunting system	When running near a shift point, a smooth automatic shifting takes place.
Neutral engine start system	The engine is prevented from starting when the shift lever is not in neutral.

EASY MAINTENANCE

Advanced monitoring system

The Komatsu advanced monitoring system identifies maintenance items, reduces diagnostic times, indicates oil and filter replacement hours and displays abnormality codes. This monitor system helps to maximize machine production time.



Wet multi-disc brakes and fully hydraulic braking systems mean lower maintenance costs and higher reliability. Wet disc brakes are fully sealed to keep contaminants out, reducing wear and maintenance. Brakes require no adjustments for wear, leading to even lower maintenance. Added reliability is designed in the braking system with three independent hydraulic circuits providing hydraulic backup should one of the circuits fail. Fully hydraulic braking systems eliminate the air system so air bleeding is not required and water condensation, that can lead to contamination, corrosion and freezing, is eliminated.


Extended oil change intervals

In order to minimize operating costs, oil change intervals have been extended:

- Engine oil: 500 hours
- Hydraulic oil: 4,000 hours

Centralized arrangement of filters

The filters are centralized so that they can be serviced easily.





Flange type rim



Flange type rims provide easy removal/installation of tires.

Electric circuit breaker

A circuit breaker is used in important electric circuits that need to be restored quickly time when a problem occurs in the electrical system.



Centralized greasing points

Greasing points are centralized at three locations.



Vehicle Health Monitoring System (VHMS) (Option)

VHMS controller monitors the health conditions of major components, enables remote analysis of the machine and its operation. This process is supported by the Komatsu distributors, factory and design team. This contributes to reduced repair costs and to maintaining maximum availability.

Satellite



SPECIFICATIONS



ENGINE

Model Komatau CAACD470F F
Model Komatsu SAA6D170E-5
Type Water-cooled, 4-cycle
Aspiration Turbo-charged, air-to-air after-cooled, cooled EGR
Number of cylinders
Bore x stroke
Piston displacement
Horsepower: SAE J1995 Gross 551 kW 739 HP
ISO9249/SAE J1349 Net 533 kW 715 HP
Rated rpm
Fan drive type Mechanical
Maximum torque
Fuel system Direct injection
Governor Electronically controlled
Lubrication system: Method Gear pump, force-lubrication
Filter Full-flow type
Air cleaner Dry type with double elements and
precleaner (cyclonpack type), plus dust indicator
FPA Tier 3 and FLI Stage 3A emission certified



TRANSMISSION

7 speeds forward and 1 reverse
Wet, multiple-disc clutch
Torque converter drive in 1st gear,
direct drive in 1st lockup and all higher gears
Torque converter drive
Electronic shift control with automatic
clutch modulation in all gears
70.0 km/h 43.5 mph



AXLES

Rear Axle	
Ratios:	, ,
Differential	
Planetary	4.737



SUSPENSION SYSTEM

Independent, hydropneumatic suspension cylinder with fixed throttle to dampen vibration
Effective cylinder stroke (front suspension) 303 mm 11.9"
Rear axle oscillation:
Oil stopper
Mechanical stopper



STEERING SYSTEM

Type	Fully hydraulic power steering
•	with two double-acting cylinders
	Manually controlled
	(meets ISO 5010, SAE J1511 and SAE J53)
Minimum turning radius	
Maximum steering angle.	



CAB

Dimensions comply with ISO 3471 and SAE J1040-1988c ROPS (Roll-Over Protective Structure) standards.



MAIN FRAME

|--|



BRAKES

Brakes meet ISO 3450 and SAE 1473 standards.
Service brakes:
Front Full-hydraulic control, caliper disc type
Rear Full-hydraulic control, oil-cooled multiple-disc type
Parking brake Spring applied, multiple-disc type
Retarder Oil-cooled, multiple-disc rear brakes act as retarder
Secondary brake Manual pedal operation
When hydraulic pressure drops below the rated level
parking brake is automatically actuated
Brake surface
Front
Rear 64230 cm ² 9,956 in
,



BODY

Capacity:	05.0 3.00 7 13
	25.0 m ³ 32.7 yd ³
Heaped (2:1, SAE)	34.2 m ³ 44.7 yd ³
Payload	55 metric tons 61 U.S. tons
	130 kg/mm ² 184,900 psi
	high tensile strength steel
Structure	V-shape body with V-bottom
Material thickness:	, ,
Bottom	
Front	
Target area	
3	6450 mm x 3870 mm 21'2" x 12'8"
	48°
	8800 mm 28'10"
	Exhaust heating



HYDRAULIC SYSTEM

Hoist cylinder	Twin, 2-stage telescopic type
Relief pressure	20.6 MPa 210 kg/cm ² 2,990 psi
Hoist time	11.5 sec



WEIGHT (APPROXIMATE)

Empty weight	43100 kg 95,020 lb
Max. gross vehicle weight: Standard tire	00680 kg 210 760 lb
Not to exceed max. gross vehicle weight, inc	
and payload Weight distribution:	
Empty: Front axle	47%
Rear axle	
Loaded: Front axle	32%



TIRES

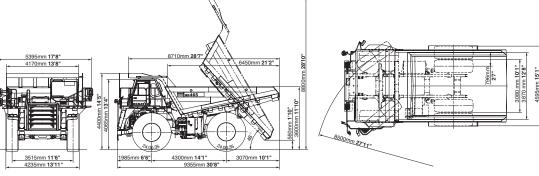
Standard tire	-36PR
---------------	-------



SERVICE REFILL CAPACITIES

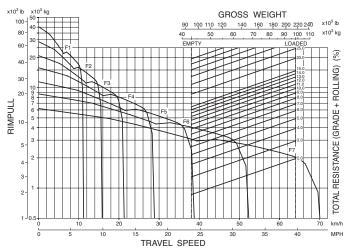
Fuel tank	
retarder cooling	56.8 U.S. Gal
Differential95 ltr.	25.1 U.S. Gal
Final drives (total)	11.1 U.S. Gal
Hydraulic system	32.2 U.S. Gal
Suspension (total)	14.7 U.S. Gal





TRAVEL PERFORMANCE

To determine travel performance:
Read from gross weight down to the percent of total resistance. From this weight-resistance point, read horizontally to the curve with the highest obtainable speed range, then down to maximum speed. Usable rimpull depends upon traction available and weight on drive wheels.

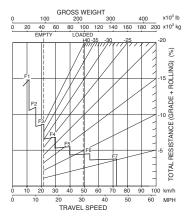


BRAKE PERFORMANCE

To determine brake performance:
These curves are provided to establish the maximum speed and gearshift position for descents on roads with a given distance.
Read from gross weight down to the percent of total resistance. From this weight-resistance point, read horizontally to the curve with the highest obtainable speed range, then down to maximum descent speed the brakes can handle without exceeding cooling capacity.

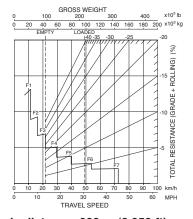
Grade distance: 600 m (1,970 ft)

GRADE DISTANCE : 600 m (2,000 ft)



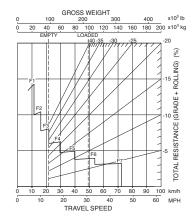
Grade distance: Continuous descent

GRADE DISTANCE : CONTINUOUS DESCENT



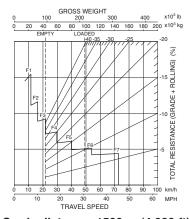
Grade distance: 900 m (2,950 ft)

GRADE DISTANCE : 900 m (3,000 ft)



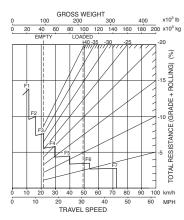
Grade distance: 450 m (1,480 ft)

GRADE DISTANCE: 450 m (1,500 ft)



Grade distance: 1500 m (4,920 ft)

GRADE DISTANCE: 1500 m (5,000 ft)





ENGINE:

- AISS (Automatic Idling Setting System)
- Alternator, 75A/24V
- Batteries, 2 x 12V/200Ah
- Engine, Komatsu SAA6D170E-5
- Starting motor, 2 x 7.5 kW
- Variable horsepower system

CAB:

- 12 Volt outlet port
- Air conditioner/heater/defroster/ electronically controlled
- Ashtray and cigarette lighter
- Cup holder
- Electronic hoist control system
- Electronic maintenance display/monitoring system
- Electronic windows
- Operator seat, reclining, suspension type with retractable 78 mm 3" width seat belt
- Passenger seat with retractable 78 mm
 3" width seat belt

- ROPS cab with FOPS Level 2, sound suppression type
- Radio, AM/FM with cassette
- Space for lunch box
- Steering wheel, tilt and telescopic
- Sun visor
- Tinted glass
- Two doors, left and right
- Windshield washer and wiper (with intermittent feature)

LIGHTING SYSTEM:

- Back-up light
- Hazard lights
- Headlights with dimmer switch
- Indicator, stop and tail lights

GUARD AND COVERS:

- Drive shaft guard (front and rear)
- Engine and transmission underguards
- Exhaust thermal guard
- Fire protective covers

BODY:

- Body exhaust heating
- Cab guard, left side
- Spill guard, 150 mm 6"

OTHER:

- · Alarm, backup
- Automatic Retard Speed Control (ARSC)
- Centralized greasing
- Coolant temperature alarm and light
- Electric circuit breaker, 24V
- Front brake cut-off system
- Hand rails for platform
- Horn, electric
- Ladders, left and right hand side
- Mud guards
- Overrun warning system
- Rearview mirrors
- Supplementary steering, automatic
- Under view mirrors



CAR

Seat, air suspension

BODY:

- Body liner
- Deck mounted muffler, no body heat
- Deck mounted muffler, with body heat

LIGHTING SYSTEM:

- Back work lights, RH and LH side
- Fog lights

TIRES:

• 24.00 R35

OTHER:

- ASR (Automatic spin regulator)
- ABS (Antilock brake system)
- Fast fill fuel system
- PLM II payload meter
- VHMS (Vehicle Health Monitoring System) with PLM and ORBCOMM

Standard equipment may vary for each country. This specification sheet may contain attachments and optional equipment that are not available in your area. Please consult your Komatsu distributor for detailed information.

AESS706-01

©2006 Komatsu Printed in USA

D06(5M) C

6/06(EV-3)



